## A Safe Worker Is A Better Worker, And Our Products Prove It

Our PS Safety Access™ product offering is a complete line of safety and fall-protection products that help keep employees safe and increase material handling efficiency. Simply put, our safety products are built to ensure that users get to go home each and every night after their work is done. These gates, hatches and doors provide barriers against the everyday workplace dangers that can injure good personnel and hinder productivity.

#### **MATERIAL HANDLING SOLUTIONS**



#### PALLET RACK SAFETY GATE

This safety gate is a self-closing gate system designed to fit existing rack systems. After palletized material is forklifted through the gate and the material conveys away from the opening, the spring-loaded gate selfcloses along the racking edge.



#### PALLET GATE

Simply forklift your pallet of materials through this self-closing gate and back away. Our pallet gate closes up against your material, effectively protecting the mezzanine edge.





Compliant

Self-Closing





Personnel Fall



**EDGE**SAFE<sup>™</sup> Loading Dock Safety Gate

Reduce the danger of falls from docks. bays or exposed

edges with this EdgeSafe™ Gate. This gate operates smoothly, utilizing a slam-proof dampening system (no pinch points).

#### **EOUIPMENT GUARDING**



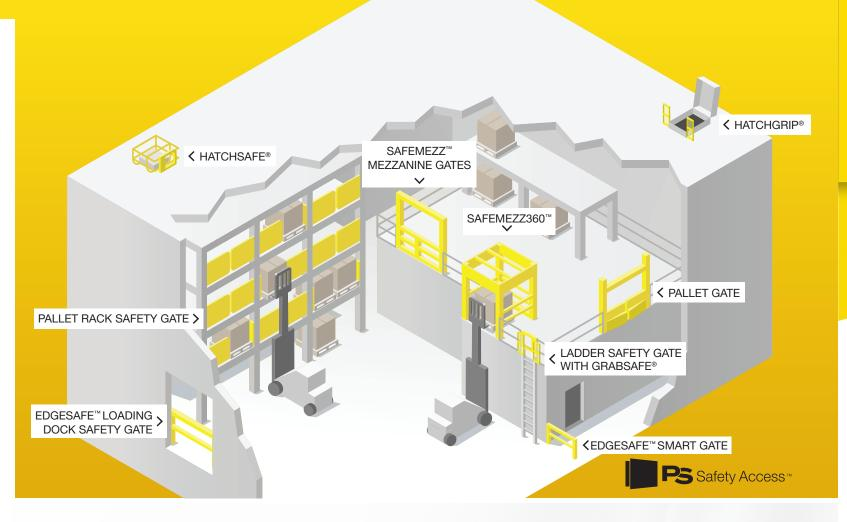


EdgeSafe Loading

Dock Safety Gate, the customizable Smart Gate can improve safety around walkways, help with crowd control and guard hazardous equipment. It operates smoothly with one hand.



Protection





### Check out these other product lines from PS Industries™



PS Access Solutions<sup>™</sup> includes a complete line of industrial doors and hatches constructed to specifically withstand the abuses of industry and manufacturing.




PS Flood Barriers<sup>™</sup> offers a complete line of flood doors, walls, planks and hatches that provide proven protection against floodwaters.

877.446.1519 | pssafetyaccess.com | 4psinfo@psindustries.com 1150 South 48th Street | Grand Forks, ND 58201













#### **MATERIAL HANDLING SOLUTIONS**







Personnel Fall

### SAFEMEZZ360™

SafeMezz360<sup>™</sup> is the all-angles way to protect your team on the mezzanine. This ANSI- and OSHA-compliant fall-protection product creates a foolproof enclosed area that helps keep workers safe. Its slam-proof, cushioned dampening system keeps the gate from dropping on toes and prevents noisy slamming. Includes 4" safety toeboard.





Compliant

Personnel Fall

SAFEMEZZ

Vertical Gate

Improve material handling efficiency with our vertical mezzanine safety gate. Open the gate to forklift materials to your elevated space and close the gate to protect employees from dangerous workplace falls. Ideal for mezzanines with limited side room and deck space.





Personnel Fall

### SAFEME77

Horizontal Gate

Material handling is more efficient with our mezzanine safety gate. Forklift materials to your elevated space and slide the gate closed to protect employees from dangerous workplace falls. This horizontal gate is ideal for mezzanines with limited headroom.





Personnel Fall

## **SAFE**MEZZ

Downward Gate

Once installed on your mezzanine, this gate opens and closes as needed to improve material handling efficiency. This downward gate is ideal for buildings with limited side or headroom and is available with pneumatic/ electric or pneumatic/pneumatic operation.

#### LADDER FALL PROTECTION







Protection

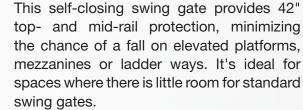
#### LADDER SAFETY GATE Ladder Safety Gates are ANSI- and OSHA-

Personnel Fall



#### compliant, self-closing swing gates that help reduce the chances of falls on elevated platforms, mezzanines and ladder ways.

#### PAIRED LADDER SAFETY GATE









Compliant



### **FULL HEIGHT LADDER SAFETY GATE**

Similar to our Ladder Safety Gate, this fullheight version is self-closing to ensure that protection is in place when it is needed most. The Full Height Ladder Safety Gate provides a 42" top rail, mid-rail and 5" safety toeboard for increased personnel protection.

#### **SAFETY GATE ACCESSORIES**

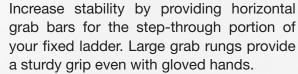






Stable Grip

### **GRABSAFE®**



#### **SAFETY GATE ACCESSORIES (CONTINUED)**





Installation





## LADDER SAFETY GATE STAND OFF **MOUNTING SYSTEM**

This system is an optional railing attachment that creates increased platform space on the mezzanine edge and provides a steadying point on the platform for personnel to utilize when transitioning through the Ladder Safety Gate.



LARGE PIPE ADAPTER BRACKET (LP-2204)



FLAT BAR ADAPTER BRACKET (FB-2205)



ANGLE IRON ADAPTER BRACKET (AC-2206)

# **LADDER SAFETY GATE ADAPTER**

For customers with unique mounting needs, we offer optional Adapter Brackets.

#### **ROOF HATCH SAFETY**





Installation





Stable Grip

### **HATCHGRIP®**

**HATCHSAFE®** 

HatchGrip® provides ladder extension grips that extend beyond your hatch. These horizontal rungs ensure a firm, stable grip for employees exiting and entering a roof hatch, providing a safe and easy rooftop transition.





Compliant



HatchSafe® is a full-perimeter selfclosing railing system complete with integrated Ladder Safety Gate and HatchGrip® horizontal grab bars. This product provides permanent, four-sided protection designed specifically for your roof hatch opening, ensuring a safe, stable grip for employees entering and exiting the roof hatch.